

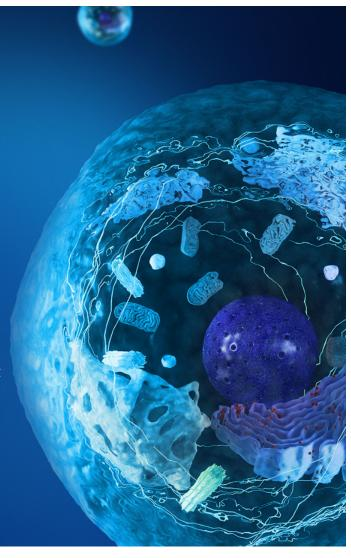
#### FORWARD-LOOKING STATEMENTS

This presentation and accompanying oral presentation by Pulse Biosciences, Inc., contain estimates and forward-looking statements including, among others, statements regarding Pulse Biosciences' future business plans, products, commercial applications, clinical trials, regulatory processes and pathways, markets for its technologies, and other future events. You should not place undue reliance on forward-looking statements, as they involve known and unknown risks and uncertainties that are, in some cases, beyond the Company's control and could cause actual results to differ materially from the information expressed or implied. Factors that could materially affect actual results are described in detail in the Company's recent Securities and Exchange Commission filings.

Pulse Biosciences undertakes no obligation to revise or update forward-looking statements to reflect future events or circumstances.



0



# Pulse Biosciences - Investment Overview

**Proprietary Platform** 

NPS has a **broadly applicable cell-targeting mechanism** that induces a unique cell death process

**Excellent Clinical Data** 

Initial clinical studies have demonstrated **excellent safety and efficacy** in difficult-to-treat dermatologic skin lesions

**Near-term Commercial** 

Preparing for a **commercial launch** in cosmetic dermatology in **H2-2019—a significant commercial opportunity** 

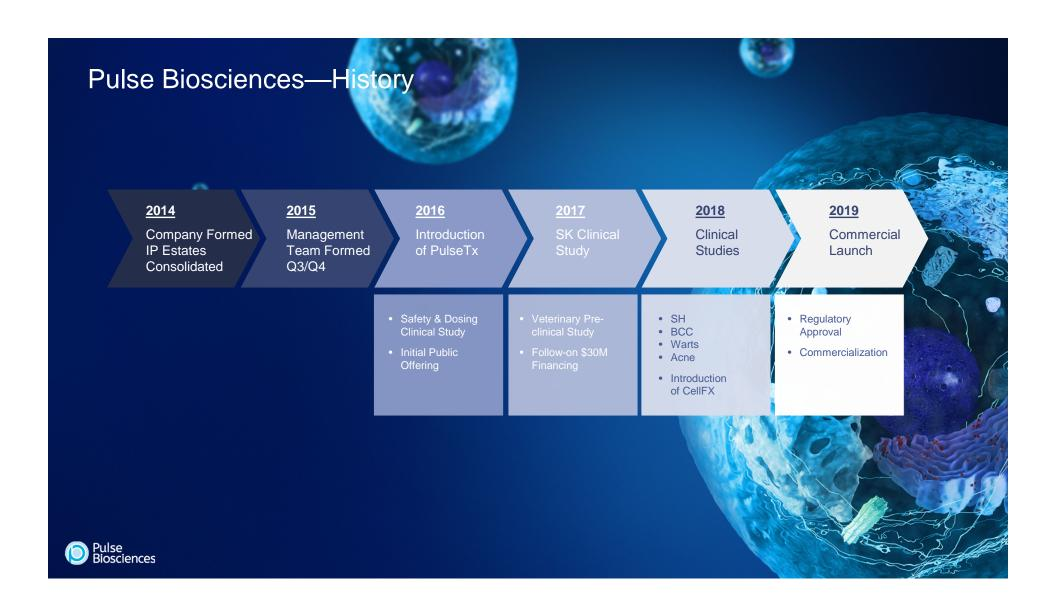
**Future Applications** 

Preclinical models have demonstrated a unique ability to induce **immunogenic cell death**, expanding potential for the platform in skin cancer and other cancers

**Strong Team** 

Proven management team and board of directors, experienced in building viable companies with significant shareholder returns







# Pulse Biosciences—Proven Leadership

#### Founded on technology and intellectual property, and advanced into the clinic toward commercialization by a proven and experienced multidisciplinary team.

#### **Management Team**

#### **Darrin Uecker, President & Chief Executive Officer**

Pioneer in surgical robotics and ablation technologies, with over 25 years of life science experience, including bringing numerous novel technologies to market, and inventor on 70 patents

#### Brian Dow, SVP & Chief Financial Officer

Senior finance executive with experience building life science companies from early stage through commercialization

#### **Edward Ebbers, Vice President and General Manager,** Dermatology

Experienced commercial development executive in cosmetic dermatology; introduced initial commercial products at Thermage and Zeltiq

#### **Board of Directors**

#### Bob Duggan, Chairman

Successful life science executive and entrepreneur in surgical robotics and oncology biotech; as CEO sold Pharmacyclics for \$21B to AbbVie in 2015

#### Maky Zanganeh, D.D.S.

Experienced operating executive in the life sciences and former chief operating officer at Pharmacyclics

#### Thomas Fogarty, M.D.

Founder of the Fogarty Institute for Innovation and recognized as a world leader in the development of innovative medical technologies

#### Kenneth Clark

Partner, Wilson Sonsini Goodrich & Rosati

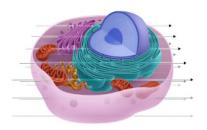
#### Manmeet Soni

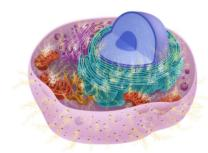
Experienced finance and accounting professional in the pharmaceuticals industry, including Pharmacyclics





# The Mechanism of NPS







- Nonthermal nanosecond energy pulses target internal cellular structures (organelles)
- Organelles, including the mitochondria and endoplasmic reticulum, lose membrane integrity and become dysfunctional
- Regulated cell death results and cells break down for efficient removal by the immune system
- NPS does not affect acellular structures, leaving extracellular tissue to support a gentle healing process



## **Demonstrated Mechanism of NPS**

#### **Safe, Precise Targeting & Elimination of Treated Cells**



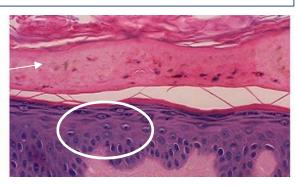
#### **Healthy Skin**

Healthy epidermal cells with dark nuclei



#### One (1) day post-treatment

- Cells in treated epidermis are nonviable (ghost cells)
- Cell membranes and surrounding acellular tissue are intact



#### Seven (7) days post-treatment

- Healthy epidermis is emerging below
- Treated epidermal layer is peeling away



# The CellFX™ NPS System

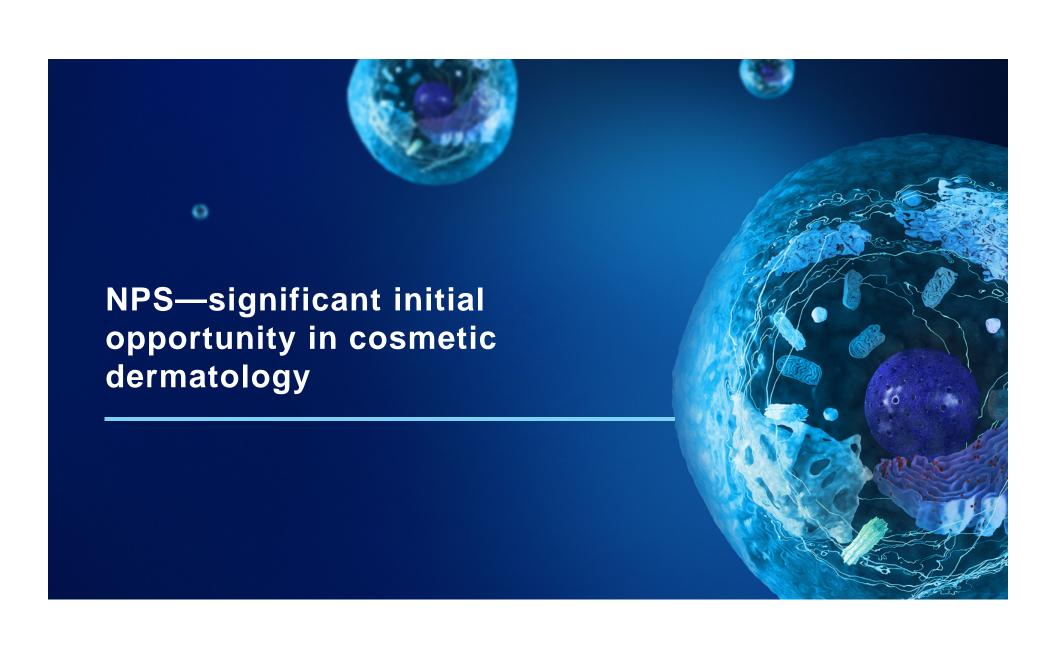


- Pulse Biosciences' proprietary
   Nano-Pulse Stimulation System
- Designed for office, outpatient, or hospital setting
- Simple and intuitive system design suitable across multiple clinical applications
- Single-patient-use applicator available with a variety of tip sizes for different applications
- Fast treatment times (<1 minute)
- Networked per-click revenue model











# Cosmetic Dermatology Is the Immediate Focus

# Large, rapidly growing cash-paying market



# **Ideal Application for NPS**

# of consumers considering a cosmetic procedure has **DOUBLED** in the last five years<sup>1</sup>

Percent of consumers considering a cosmetic treatment up from 30% in 2013<sup>1</sup>

**Dermatologists** ranked **No. 1 influencer** of cosmetic procedure decision<sup>1</sup>

NPS mechanism targets and eliminates benign cellular lesions, with excellent cosmetic results

Simple to use in an office setting, extremely safe and well tolerated by patients

Minimal technical, clinical, and regulatory development risk relative to other areas

<sup>1</sup>ASDS Consumer Survey 2017



# NPS in Cosmetic Dermatology—Immediate Opportunity with Significant Future Potential

#### Fifteen (15) initial dermatology conditions well suited for NPS

### Approximately 230M Patients

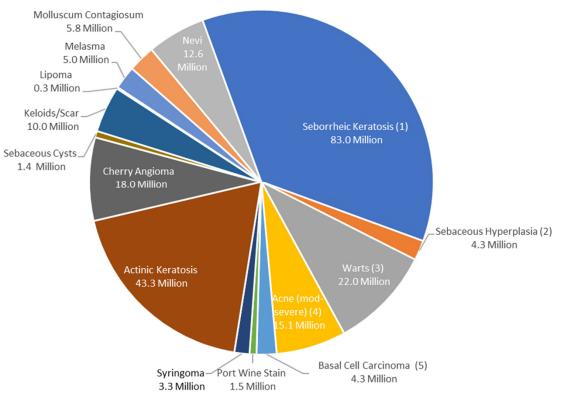
(United States only)

First Five (5) NPS Clinical Studies ~130M potential patients





# NPS in Dermatology—Immediate Opportunity with Significant Future Potential



- (1) <u>Seborrheic Keratosis</u> Study completed excellent results
- (2) <u>Sebaceous Hyperplasia</u> –Ongoing very good interim data
- (3) <u>Warts</u> Feasibility study to be initiated in Oct 2018
- (4) Acne Study planned YE2018
- (5) <u>Basal Cell Carcinoma</u> Immune biomarker window study on-going



# NPS in Dermatology—Seborrheic Keratosis (SK)

- SK is the most common benign skin lesion
- Great fit for NPS, as they typically present as a raised pigmented skin lesion in the epidermis
- Commonly occurs in older age

#### **Opportunity**

- Estimated US prevalence: ~83 million patients¹
- Immediately addressable US market:
  - **52 patients per week** on average are seen by cosmetic dermatologists, but only 35% receive treatment<sup>2</sup>
  - 83% of consumers are interested in treatment<sup>1</sup>
  - Estimated addressable market of 6M patients
- Current treatment modalities:
  - Thermal (heat or cold) have marginal efficacy, poor cosmesis
  - H<sub>2</sub>O<sub>2</sub>: multiple treatments, lower efficacy





# NPS in Dermatology—Seborrheic Keratosis (SK) cont'd

#### **NPS SK Clinical Study - Completed**

Patients: 58 (3 treated lesions per patient)

• US centers: 4

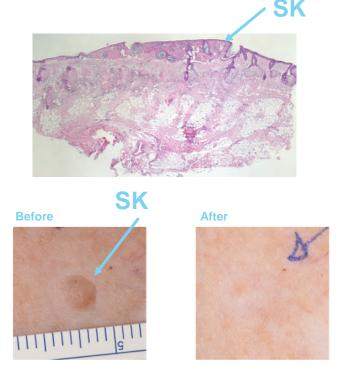
Treatment: Single NPS treatment

Results:

- 82% of 174 SKs rated as clear or mostly clear by clinical investigators, compared to 61% for a recently approved topical drug
- Patients rated themselves as being satisfied or mostly satisfied by 78% of lesion outcomes
- Extremely safe and well tolerated Zero device or procedure-related adverse events reported

#### Significance of Results

- NPS demonstrated a superior profile to existing modalities
- NPS can safely and effectively treat cellular lesions that reside in the epidermis while sparing the dermis



Cleared SK at 106-day follow-up



# NPS in Dermatology—Sebaceous Hyperplasia (SH)

 SH occurs when the sebaceous glands become enlarged, creating small, shiny, yellowish lesions or bumps, usually 2-4 millimeters in diameter and typically on the face

#### **Opportunity**

- Estimated prevalence: ~4.3 million patients
- Immediately addressable US market:
  - 32 patients per week on average are seen by cosmetic dermatologists, but only 21% receive treatment1
  - 83% of consumers are interested in treatment<sup>2</sup>
  - Estimated addressable market of 3.6M patients
- Current treatment modalities:
  - No standard of care, typically electrocautery, cryo, or topical
  - Poor efficacy and cosmesis





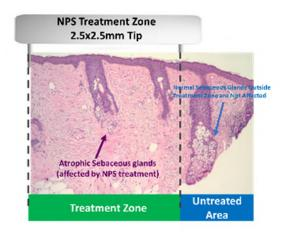
# NPS in Dermatology—Sebaceous Hyperplasia (SH) cont'd

#### **NPS SH Clinical Study – ongoing**

- Patients: 72 (up to 4 lesions per patient)
- Sites: 5
- Treatment: up to 2 NPS treatments per lesion
- Interim results\*:
  - Study enrollment completed
  - Data on first 79 lesions treated (~35%) reveal 95%+ of treated SH clear or mostly clear after 60 days

#### **Significance of Results**

- NPS is showing the potential to become the standard of care for SH lesions, with excellent safety and efficacy in early results
- SH is an intradermal lesion, and positive results validate the ability of NPS to reach down into the dermis to treat sebaceous glands







**Baseline** 

60 Days **Post NPS** 



<sup>\*</sup>Study follow-up continues. Results presented represent data analyzed as of 9/30/2018.



# NPS in Dermatology—Warts and Acne

#### **Common Warts**

- One of the most common dermatologic complaints
- Reside in the epidermis, fitting nicely with the NPS mechanism
- Estimated prevalence: ~22 million patients
- Current treatments lack effectiveness
- NPS Wart Feasibility Study starting October 2018
  - IRB approved
  - Patients: Up to 20
  - Sites: One (1) Scripps Health

#### **Moderate to Severe Acne**


- A form of acne that can lead to scarring in outbreak areas
- Acne is the number one condition seen by dermatologists
- Fit to NPS mechanism destruction of sebaceous glands
- Estimated prevalence: ~15.1 million patients
- Feasibility clinical trial protocol under development expected to start by YE2018







# NPS-Initiated Immunogenic Cell Death



- Demonstration of immunogenic cell death in multiple cancer cell lines in vitro<sup>1</sup>
- Demonstration of a CD8+-dependent adaptive immune response in rechallenge mouse models<sup>2</sup>
- Ongoing preclinical studies in two tumor models to demonstrate secondary tumor inhibition with and without the use of adjuvants and combinations

<sup>1</sup>Nano-Pulse Stimulation is a physical modality that can trigger immunogenic tumor cell death.

Richard Nuccitelli, Amanda McDaniel, Snjezana Anand, John Cha, Zacchary Mallon, Jon Casey Berridge, and Darrin Uecker

Journal for Immuno Therapy of Cancer 2017 5:32 DOI: 10.1186/s40425-017-0234-5 © The Author(s). 2017

<sup>2</sup>Nanoelectroablation of murine tumors triggers a CD8-dependent inhibition of secondary tumor growth.

Richard Nuccitelli, Jon Casey Berridge, Zachary Mallon, Mark Kreis, Brian Athos, and Pamela Nuccitelli PLoS ONE 10(7):e0134364



# NPS in Skin Cancer / Dermatology—Basal-Cell Carcinoma (BCC)

- BCC is the most frequently occurring form of skin cancer
- More than 4 million cases of BCC are diagnosed in the US each year
- Excision is the standard of care

#### **NPS BCC Biomarker Study – ongoing**

Patients: 75

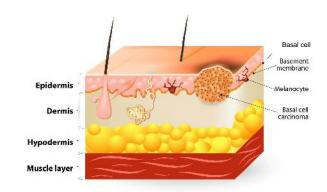
• Sites: 5

Data available: Q1-2019

- Trial design and outcome measures
- 75 patients with biopsy-confirmed BCC lesions
  - BCCs will be treated and subsequently excised at the conclusion of the study for tissue evaluation
  - Tissue samples will be evaluated to characterize BCC elimination and changes in the immune response

#### **Study Objective**

· Demonstrate the ability of NPS to eliminate BCC cells and investigate the immune cell changes within the BCC









# Ney Milestones 2018-2019

#### **Seborrheic Keratosis**

Clinical Study, n=58, 82% efficacy

#### **Sebaceous Hyperplasia**

Clinical Study, n=72, enrolled

#### **Common Warts**

Feasibility Study, n=up to 20

#### **Severe Acne**

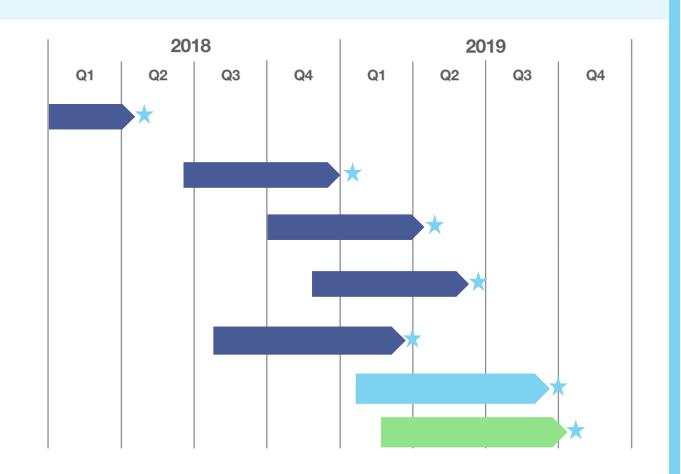
Feasibility Study, under development

#### **Basal Cell Carcinoma**

Biomarker Study, n=up to 75

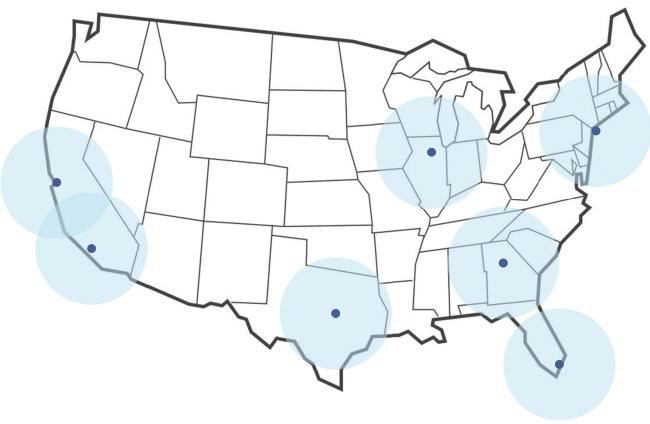
#### **REGULATORY CLEARANCE**

**COMMERCIAL LAUNCH** 





# The Go-to-Market Plan—Ensuring Success



#### **Direct to Clinician Sale—US**

- 3,000-4,000 dermatologists with high technology usage in their practices
- Key markets with higher density of target clinicians
  - Sales specialist (development of installed base)
  - Clinical specialists
     (successful patient
     outcomes and clinician
     adoption/utilization)
- Utilize market KOLs to drive awareness with pre-launch clinical studies
- Focus on early adopter success

#### **International Opportunity**

• 2 to 3 years post US launch



Pre-Launch User Preference Study (BETA)

Phase1 Controlled Launch Phase 2 Scale Up Sales Force Phase 3 Focus on Utilization Phase 4 Add Reimbursed Uses Phase 5 Next Gen Product and Apps

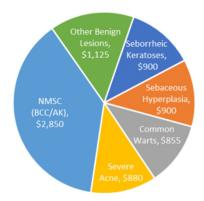
Timing	Q3-19	2019	2020	2021	2022	2023
# of Indications	GBL Protocol	3	4	5	6	6
# Sales Team	4 Sales 2 Clin Spec	4 Sales 2 Clin Spec	11 Sales 4 Clin Spec	17 Sales 9 Clin Spec	20 Sales 21 Clin Spec	20 Sales 31 Clin Spec
# of Sales Territories			6	12	15	20
International Sales					Distributor Network	Distributor Network



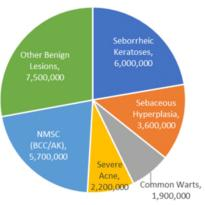
# NPS in Dermatology—A Lucrative Opportunity

# Immediately Addressable Market (\$7.5 Billion)

(Amounts shown in millions)



# Immediately Addressable Market (26.9M Patients )







- Initial system revenue
- Target market: 3,000-4,000 dermatologists
- Designed for broad application and per-use revenue generation
- ASP: \$40,000-\$75,000
- 2024 installed base: 700-750



#### **Per-Treatment Revenues**

- Treatment-based revenue
- Value-based pricing tiered by application
- ASP \$150-\$500/use
- 2024 system utilization: 700 treatments per system per year

Immediately addressable market = Estimated diagnoses of the identified conditions currently being seen by the target dermatologists based on 2018 Clinician Survey conducted by SERMO on behalf of Pulse Biosciences. In

As of September 28, 2018

# 82 issued patents globally owned & licensed

87 patents pending worldwide

#### Pulse—A Robust Intellectual Property Portfolio

#### **Multipronged Patent Strategy**

- Fundamental IP in the use of nanosecond pulses in biology
- Platform technology and tools for the application of nanosecond pulses in biology
- Key IP and continued focus on skin-based applications
- Continued focus on systems, applications, and combinations of nanosecond pulsing with other biological technologies and agents

# **Financial Position**

- \$27.5 million in cash on hand
- No debt

Q4'18(f)

Quarterly cash use

Q1'18(a) \$4.7MM Q2'18(a) \$5.9MM Q3'18(f) \$6.5MM

\$7		0	١	/	N	1
-----	--	---	---	---	---	---

	Jun	e 30, 2018		
(in 000's)				
Cash, cash equivalents & investments	\$	27,499		
Property, plant and equipments		2,432		
Prepaids & other assets		1,262		
Goodwill & intangibles	<u> </u>	8,336		
Total assets	\$	39,529		
Accounts payables & Accrued liabilities	\$	2,666		
Deferred rent		1,816		
Debt		- -		
Stockholders' equity		35,047		
Total liabilities & stockholders' equity	\$	39,529		
Shares outstanding (9/30/2018)	1	6,984,000		
Price per share (9/28/2018)	\$	14.19		
Market capitalization		\$ 241,000,000		

# Why Pulse Biosciences?



**Near-term commercialization** in cosmetic dermatology

Realize revenue with a pay-per-click revenue model

Significant long-term pipeline potential and large market opportunities to fuel future growth

**Proprietary platform technology** 

**Strong intellectual property estate** 

**Outstanding safety and patient tolerability** 

